Effectiveness of Performance Appraisal System and its effect on Employee Motivation, in Tanishq Jewellery

¹Dr.R.Dhaneesh, ² Dr.S.Sivakami, ³Ms.Vandhana.R, ⁴Ms.Arsha.R.R, ⁵Ms.Malathi.M

Assistant Professor, Department of Management Studies, Amrita College of Engineering & Technology, Nagercoil.

Assistant Professor, Department of Management Studies, Amrita College of Engineering & Technology, Nagercoil.

MBA Students, Department of Management Studies, Amrita College of Engineering & Technology, Nagercoil.

uhmittad: 01-11-2021 Aggentad: 00-11-2021 Aggentad: 00-11-2021

Submitted: 01-11-2021 Revised: 06-11-2021 Accepted: 09-11-2021

ABSTRACT: Employee performance has generally been agreed prime concentration by human asset directors. Accordingly, various performance evaluation methods have often been formulated to assist with setting up representative's presentation. In the contemporary occasions, the utilization of performance examinations has been stretched out past rating of the representative's presentation to perspectives like motivation. In like manner, this review tried to research viability of performance examination frameworks and its impact on representative motivation. The review's fundamental goals related to setting up the directing job of performance examination as an motivation instrument just as likely difficulties. The review discoveries show the presence of huge positive results when the association utilizes performance evaluation as a motivation apparatus. Further, the investigation discovers that the utilization of more than one evaluation methods helps yield more prominent fulfilment and thusly higher motivational levels. The particular parts of performance evaluation frameworks Performance Appraisal System (PAS) that assist with further developing motivation incorporate the connecting of performance to rewards; utilizing the PAS to assist with setting destinations and benchmarks; just as the utilization of PA to assist with distinguishing representative's solidarity and shortcomings.

KEYWORDS: Performance Appraisal System, Employee Motivation, Job performance.

I. INTRODUCTION

The employee's performance is assessed after he has been picked, prepared, and persuaded. The stage in which the executives decide how powerful it has been in employing and setting work force is called performance evaluation. On the off chance that an issue is found, moves are made to talk with the employee and right the circumstance. The act of assessing a representative's presentation as far as their obligations is known as performance evaluation. Performance Appraisal is additionally characterized as the most common way of assessing a representative's presentation and capabilities as far as the necessities of the work for which he is utilized, for regulatory purposes like situation, advancement determination, financial prizes, and different activities that require differential treatment among individuals from a gathering rather than the overall population. One time per year, they lead an exhibition survey to distinguish and examine work related qualities and shortcomings of people or work gatherings. Performance assessment is a method of evaluating employee's hands on conduct that regularly incorporates both quantitative and subjective parts of occupation performance. How much the obligations that make up an individual's work are finished is alluded to as performance. It shows how well an individual meets the work prerequisites. Regularly mistook for exertion, performance is constantly decided as far as results instead of endeavours. Hence it is chosen to lead the review to distinguish Effectiveness of Performance Appraisal System continued in Tanishq Jewellery.

II. REVIEW OF LITERATURE

[17] in his paper on ""Does performance appraisal work?" communicates that show assessment can be a mind boggling power for performance improvement at both the individual and the corporate level, yet a few associations in the US and shockingly less in Europe have sorted out some way to tap its most extreme limit. He offers rules to overcome a couple of difficulties normal on the different sides of the Atlantic. [4] in his paper named "Rater Characteristics Affecting the Validity of Performance Appraisals that the endeavour of making practical performance assessment systems is one of the most preferred contemporary issues of workforce association. A wealth of composing is open determining the issues inconveniences inborn in subordinate assessments. Different examinations have made thoughts for rating course of action and content changes. The inspiration driving this paper is to explore this emerging gathering of data and to take a gander at its ramifications for performance assessment. [22] in their article named, "Identifying Criteria for Performance Appraisal Decisions", communicates that surveying Employee performance has for a long while been seen as a huge piece of the organization work, for inspirations driving pay association and seeing future organization potential. Exact impression of the show assessment measures by those being surveyed is a key for the inspirational objectives of assessment. In any case, even in the most appropriate rating programs, the ratee's perspective on assessment administers consistently contrasts

comprehensively from that truly used. [7] In their article named, "The Performance Appraisal Model and Some Testable Process: Α Propositions", present a composing based model of the determinants of the accuracy of performance assessments. The model shows that the huge determinants of accuracy are: (a) rater inspiration; (b) rater limit; and (c) openness of appropriate basic norms. A couple of suggestions and thoughts for extra investigation are gotten from the pieces of the model. [3], recommend that the use of the audit suggests that transitory prizes, that are ordinary in various associations, may abbreviate inspiration and ruin advancement. [8] Study named "Is pay for performance Detrimental to innovation?" Concludes that the ideal inspiration contrive that prods examination is basically not exactly as old as remuneration for-performance plans used to animate effort Alford and Beatty says, "It is the assessment or examination of the general worth to the organization of a man's administration at work". Flipper says, , "Performance Appraisal is a deliberate, intermittent thus far as humanly conceivable and unprejudiced rating of Employee's greatness of issues relating to his possibilities for a superior work". [6] Fought that there is an association between legitimate characteristics and the vocations of a show assessment structure. [20] Moreover fought that show assessment in an affiliation should be in accordance with its plan and culture. Since the possibility of the endeavours wherein each industry is secured shifts, its legitimate kind, and business methodology, inward and outside environment are also commonly remarkable. The inspiration driving this audit is to lead a close relative examination of performance assessment structure in the help and collecting adventures.

Model Summary						
Model	R	R Square		Std. Error of the Estimate		
			Square			
1	.882 ^a	.778	.750	.63314		

 a. Predictors: (Constant), Rewards motivates me better than recognition, Performance appraisal is well assessed by supervisor, Self-assessment would be effective, Importance of performance appraisal, PA based on explicit goals is most effective

III. OBJECTIVES OF THE STUDY

- To examine the types of performance appraisal and motivation and their effectiveness at Tanishq jewellery
- To inspect and determine the link between performance appraisal and motivation at Tanishq jewellery
- To identify the major types of performance appraisal and motivation and to find on how well it is helpful an organisational perception



Volume 3, Issue 11 Nov 2021, pp: 218-231 www.ijaem.net ISSN: 2395-5252

- The study looks for to create the association that exists between performance appraisal and employee motivation.
- To find the consistency of performance appraisal influence employee motivation

ANOVA ^b							
Model		Sum of Squares	df	Mean	F	Sig.	
				Square			
1	Regression	54.811	5	10.962	27.346	$.000^{a}$	
	Residual	15.634	39	.401			
	Total	70.444	44				

Dependent Variable: Overall satisfaction with existing PAS as motivational tool

IV. SCOPE OF THE STUDY

Performance Appraisal are deliberate methods of estimating, evaluating and breaking down representative Performance throughout a given timeframe and utilizing the data assembled to anticipate the worker's advantages with the association. We took this subject to concentrate on Tanishq Jewellery's Performance Appraisal Procedures. The review means to look at how well the presentation evaluation strategy functions inside the association. Through this review we can plainly discover the assessment of representatives towards Performance evaluation framework.

V. METHODOLOGY

The current review is quantitative and quantitative in nature as it utilized both essential

and auxiliary information. Auxiliary information was gathered from different articles, magazines and news papers; though essential information was gathered through organized poll with Likert five point scales which incorporates different variables applicable to the current review. Elucidating research configuration is utilized as it is worried about depicting the uniqueness of a specific individual or of a gathering. The number of inhabitants in the review is employees of Tanishq jewellery. The example size is 50 employees in Tanishq Jewellery. The information was gathered from representatives through helpful examining technique. The gathered information was broke down measurable using factual bundles in particular Microsoft Excel and Statistical Package for Social Science (SPSS) 20.

VI. DATA ANALYSIS AND INTERPRETATION

6.1 Regression Model

Coefficients ^a					
Model		ndardized icients	Standardize d Coefficients	t	Sig.
	В	Std. Error	Beta		
(Constant)	.558	.660		846	.403
Importance	.063	.158	.042	.399	.692
Well assessed by supervisor	.020	.073	.021	.271	.788
Self-assessment effectiveness	.226	.155	.150	1.456	.034
Explicit goals is most effective	.255	.152	.185	1.677	.102
Rewards motivates better than recognition	.306	.116	.620	5.362	.000

Table: 1 Effectiveness of PAS and Motivation

Volume 3, Issue 11 Nov 2021, pp: 218-231 www.ijaem.net ISSN: 2395-5252

Regression model:

Satisfaction (Y) = $0.558 + 0.063X_1 + 0.20X_2 + 0.226X_3 + 0.225X_4 + 0.306X_5$

Interpretation of the Model

Strength of Regression/Goodness of Fit

Adjusted R-Square

When the model is adjusted for sample size bias, it yields an adjusted R-square value of 0.750, or 75%. When used as a motivational tool at Tanishq jewelers, the model implicitly explains 75% of the entire differences in satisfaction with the existing PAS.

Significance F

The F value of 0.00, which is less than the maximum limit of 0.10, indicates that the model has a meaningful association. In other words, at a 95% confidence interval, the regression model used is highly significant.

Interpretation of Model Coefficients Sign

Notably, all of the independent variables

used to explain the variation in satisfaction with the organization's PAS are positive. There is an implied positive relationship between satisfaction with the PAS and explanatory factors. When the PAS is utilized as a motivating tool, a rise in these independent factors leads to an increase in employee satisfaction with it.

Size

Each of the variables contributes significantly to motivation through the performance appraisal system, as evidenced by the variances in co-efficient values. Other elements not yet included in the model would account for 55.8% of model changes, according to the constant value of 0.558. When the current independent variables are set to zero, this should happen.

Significance of the coefficients

Only two factors in the model, self-assessment at 0.034 (3.4 percent) and rewards at 0.00, show significance at a 95% confidence interval (0 percent). The remaining independent variables have significance values above 0.05 or 5%, indicating that they have no relevance in the model.

Importance of performance appraisal Importance of performance appraisal Importance of performance appraisal Importance of performance appraisal

Figure 1: Importance of Performance Appraisal

The bar-chart in figure 1 above suggests that an amazing majority of the respondents (78%) at a median of 4.7 strongly agreed that the presence of an overall performance appraisal machine turned into crucial on the workplace. It is consequently obtrusive that the personnel on this company connect tremendous significance to the presence of a PAS. From the interview responses, the HR referred to that a multi-rater sort of PAS in addition

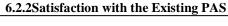
to behavioral anchored score scale had been the maximum generally used structures alien though graphical scales had been additionally used. The use of multi-rater comments turned into taken into consideration as crucial in giving a complete analysis. The use of a behavioral anchored score scale turned into then again attributed to the truth that it's miles much less subjective while in comparison with different techniques. Evidently,

Volume 3, Issue 11 Nov 2021, pp: 218-231 www.ijaem.net ISSN: 2395-5252

the significance accorded to the multi-rater appraisal machine at

Tanishq Jewelry is regular with beyond research which implies that any such machine permits reviewers to accumulate tremendous

records approximately the employee [19]. This permits for a discount of incidences of prejudice, subjectivity and halo errors (Hsu et al., 2005); and is consequently regular with findings of excessive tiers of pride with the PAS at Tanishq jewelry.



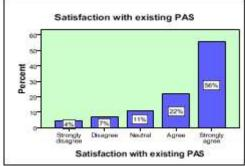


Figure 2: Satisfaction with Existing PAS

The bar graph in figure 2 suggests that a cumulative overall of 78% of the respondents agreed that they had been glad with the prevailing PAS on the organization. This corresponded with an average of 4.2 and a style of five subsequently a hallmark of full-size efforts with the aid of using the control to make sure a powerful PAS. The

above findings at the significance accorded to the qualitative comments are regular with perspectives with the aid of using [9] that incorporation of qualitative effects is important if richness of statistics approximately the employee's overall performance is to be achieved.

		Department	Satisfaction with existing PAS
Department	Pearson Correlation	1	.462**
	Sig. (2-tailed)		.001
	N	45	45
Satisfaction	with Pearson Correlation	.462**	1
existing PAS	Sig. (2-tailed)	.001	
	N	45	45

Table 2: Correlation between Employees department and satisfaction with existing PAS

From table 2 above, the he coefficient correlation among the employee's branch and pleasure with current PAS is at 0.466. This implies a mild tremendous courting among the 2 variables. Further implications are that the organization's

PAS won't be completely standardized subsequently specific degrees of satisfactions throughout numerous departments.

6.2.3 Performance appraisal is well assessed by my supervisor

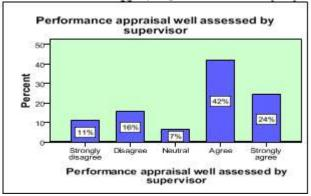


Figure 3: Assessment by Supervisor

The bar chart in figure 3 shows that majority of the respondents (66%) at a mean of 3.5 agreed or strongly agreed that the supervisors make efforts to ensure that the employees are well

assessed during the performance appraisal. It is thus evident that a significant proportion of the respondents do not consider the supervisor as doing a good job in appraising.

Correlatio	ns		
		Age	Performance appraisal well assessed by supervisor
Age	Pearson Correlation	1	113
	Sig. (2- tailed)		.458
	N	45	45
	Pearson Correlation	113	1
	Sig. (2- tailed)	.458	
b b	N	45	45
y superviso			
r]	

Table 3: Correlation between Age and Assessment by Supervisor

Further evaluation of the variations in respondents' attitudes on evaluation via way of means of supervisors discovered a negligible (-0.113) impact of age of the Employee as proven

within side the desk above and a minimum impact of age on mindset in the direction of appraisal via way of means of supervisor.

6.2.4 Self-assessment would very effective in the organization

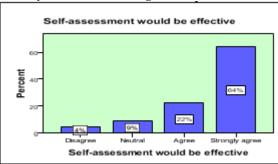


Figure 4: Importance of Self-Assessment

At a mean of 4.4 and variance of 0.7, the bar-chart in determine 4 illustrates that the personnel could be substantially inspired with the aid of using the

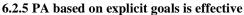
inclusion of self-evaluation as a part of the overall performance appraisal system within side the organization.

Correlatio	Correlations					
		Depart	Self-assessment			
		ment	would be effective			
Departme	Pearson	1	.447**			
nt	Correlation					
	Sig. (2-		.002			
	tailed)					
	N	45	45			
Self-	Pearson	.447**	1			
assessme	Correlation					
nt would	Sig. (2-	.002				
b	tailed)					
eeffective	N	45	45			
**. Corre	**. Correlation is significant at the 0.01 level (2-					
tailed).						

Table 4: Correlation between Department and Self-Assessment

Table 4 above indicates a coefficient correlation identical to 0.447, which suggests that there may be a slight tremendous courting among the Employee's branch and the significance accorded to self-evaluation. As a part of the interview responses, the HR cited that "at Tanishq Jewelry each the Employee and manager are worried in overall performance appraisal

consequently a truthful and thorough process. The above findings on self-evaluation are in large part steady with literature on control through objectives (MBO). [11] and [2] as an example strain the cost of Employee involvement as a manner of selling objectivity and two-manner comments and consequently more pride and motivation to enhance overall performance.



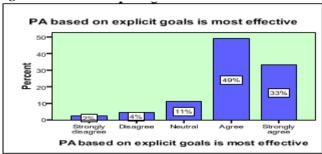


Figure 5: The Importance of Explicit Goals

From the bar chart in figure5, majority of the respondents (81%) at an average of 4.1 do not forget the usage of express desires as a foundation

for engaging in overall performance appraisal as pretty powerful in contributing to their motivation on the workplace.

Correlations			
		Age	PA based on explicit
			goals is most effective
Age	Pearson	1	.466**
	Correlatio		
	n		
	Sig. (2-		.078
	tailed)		
	N	45	45
PA based on	Pearson	.466	1
explicit goals is	Correlatio	**	
most effective	n		
	Sig. (2-	.078	
	tailed)		
	N	45	45

Table 5: Correlation between Age and Explicit Goals

A correlation coefficient of 0.466 as indicated within side the desk above suggests the presence of a robust effective dating among the age and the choice for a overall performance appraisal gadget this is primarily based totally on specific desires. The above findings at the significance of a

PAS to be primarily based totally on specific desires are in large part supported through extant literature. The aim putting concept for example posits that personnel will carry out at a better stage within side the presence of particular and tough desires [5].

6.3 The Role of Performance Appraisal in Enhancing Employee MotivationRegression Model

Model	Model Summary							
Model	R	R	Adjusted R	Std.	Error	of	the	
		Square	Square	Estima	ate			
1	.932a	.868	.852	.48740)			
a. Pred	a. Predictors: (Constant), Promotion is purely based							
	on PA, PAS helps identify strengths & weaknesses,							
PAS achieves its objectives, PAS is linked to reward								
	& incentives, Job descriptions are superior in							
measu	measuring performance							

Volume 3, Issue 11 Nov 2021, pp: 218-231 www.ijaem.net ISSN: 2395-5252

Model		Sum	of	df	Mean	F	Sig.
		Squares			Square		
1	Regressi	61.180		5	12.236	51.507	.000
	on						a
	Residual	9.265		39	.238		
	Total	70.444		44			

b. Dependent Variable: Overall level of employee motivation

	ficients ^a	T T .	1 1' 1	G. 1 1	l.	la:
Mod	lel		ndardized	Standardi	t	Sig.
		Coeffi	cients	zed		
				Coefficie		
			1	nts		
		В	Std. Error	Beta		
1	(Constant)	.019	.519		.038	.970
	PAS linked to	.038	.093	.036	.407	.686
	reward &					
	incentives					
	PAS	085	.111	072	768	.447
	achie					
	ves its					
	objectives					
	Job	.059	.161	.051	.369	.714
	descri					
	ptions are					
	superior					
	PAShelps	.414	.100	.297	4.140	.000
	identi					
	fy					
	strengths					
	&weaknesses					
	Promotionispu	.594	.180	.711	3.843	.000
	relybased on					
	PA					
a De	ependent Variab	le: Ove	rall level o	f employe	e motive	ntion

Table: 6 Role of Performance Appraisal in Enhancing Employee Motivation Regression Model

Regression Model:

Motivation (Y) = $0.019 + 0.038X_1 - 0.085X_2 + 0.059X_3 + 0.414X_4 + 0.59.4X_5$

Interpretation of the Model Strength of Regression/Goodness of Fit

Adjusted R-Square

At the point when the R esteem is adapted to inclinations, the resultant changed R-square worth is 0.852. This implies that the 85.2% of the complete varieties in employee motivation at Tanishq Jewelry can be clarified by the autonomous factors in the model and subsequently an extremely impressive logical force.

Significance F

The model gives an F worth of 0.00. Impliedly, all varieties in employee motivation regarding the PAS at Tanishq jewelry can be clarified through significant connection instead of possibility.

Coefficient Interpretations Sign

Outstandingly, there exists a positive relationship between's the degree of representative motivation and connecting the PAS to rewards, extending employment opportunity portrayals, utilizing execution evaluation to distinguish qualities and shortcomings of the employee just as

the utilization of execution examination for advancement.

A negative sign exists for the job of accomplishing the PAS targets concerning motivation. Impliedly, the powerlessness or inability to utilize PAS to accomplish its principle purposes will prompt a resulting decline in the degree of employee motivation.

Size

The consistent worth 0.19 infers that just 1.9% of varieties in employee motivation levels can be clarified by different elements when the current

free factors are compared to zero thus the current autonomous factors are the fundamental factors that clarify changes in degrees of employee motivation from a presentation examination point of view

Significance of the coefficients

In light of the upsides of the coefficients the main factors that uncover importance in the model are PAS distinguishes qualities and shortcomings at 0.00 just as advancement depends absolutely on evaluation results at 0.00. Different factors have values above 0.05 or 5% and consequently no importance.

6.4 Analysis of Independent Variables

6.4.1 Rewards Motivates Me Better Than Recognition



Figure 6: Rewards versus Recognition as Motivational Elements

As can be seen from the bar diagram in figure 6, the respondents were generally aloof on whether rewards (for example financial pay) were superior to acknowledgment (for example acclaim) in spurring them. This was further obvious from a mean of 3.3.

Against the above foundation, the analyst likewise looked for explanation from the HR on whether the association favored prizes or

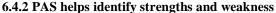
acknowledgments as a feature of the inspirational interaction. In such manner the HR noticed that —In work angles that are clear cut, representatives who reliably perform well are remunerated through rewards and boosts in compensation according to the organization strategy; different viewpoints particularly in occurrences where the representatives dependent on their own volition perform past assumptions are perceived through different services held in the association".

Correlations			
		Departme	Rewards motivates
		nt	me better than
			recognition
Department	Pearson	1	.421**
	Correlation		
	Sig. (2-tailed)		.004
	N	45	45
Rewards	Pearson	.421**	1
motivates me	Correlation		
better than	Sig. (2-tailed)	.004	
recognition	N	45	45
**. Correlation	is significant a	t the 0.01	level (2-tailed).

Table 7: Correlation between department towards attitude on rewards and recognition.

The distinctions in disposition towards remunerations and acknowledgment were further apparent from the connection coefficient of 0.421 as displayed in the table above. This demonstrates the presence of a reasonably solid connection between the worker's area of expertise and the inclination for remuneration prizes or acknowledgment.

The above inclinations for the two prizes and acknowledgment support past concentrate on discoveries that representatives require both outward and inborn inspiration [16]. Further, the distinctions in the above inclinations highlight the pertinence of Herzberg's cleanliness factors just as Maslow's chain of importance of requirements [1].



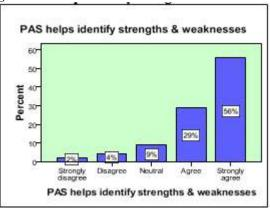


Figure 7: The Usefulness of PAS in Identifying Strengths and Weaknesses.

As can be seen above, greater part of the respondents (84%) at a mean of 4.3 consider a presentation evaluation framework as viable in assisting them with distinguishing their qualities and shortcomings.

Correlations			
		Gender	PAS helps
			identify
			strengths &
			weaknesses
Gender	Pearson	1	155
	Correlation		
	Sig. (2-tailed)		.310
	N	45	45
PAS helps	Pearson	155	1
identify	Correlation		
strengths	& Sig. (2-tailed)	.310	
weaknesses	N	45	45

Table 8: Correlation: Gender and use of PAS to identify strengths and weaknesses

Notwithstanding a high mean of 4.3, further examination showed coefficient connection of - 0.155 among Gender and the view on whether the association's PAS recognized qualities and shortcomings. However the relationship is moderately frail, some of the female respondents

have the view that the PAS is somewhat wasteful in this viewpoint. The significance agreed to the job of execution examination in distinguishing qualities and shortcomings is predictable with the survey of writing which shows that exhibition evaluations can be utilized to offer administrative help [21].

6.4.3 Promotion is purely based on the performance appraisal results

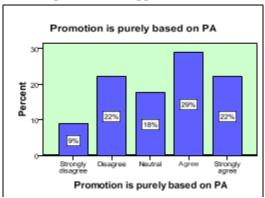


Figure 8: Link between PA Results and Promotion

The review discoveries as displayed in figure 8 shows that at a low mean of 3.3 respondents were isolated about whether advancement was absolutely founded on evaluation results. Just 50% of the respondents (half) concurred that the PA results were utilized as the sole reason for advancement.

		Depart	Promotion is purely
		ment	based on PA
Departme	Pearson	1	.329 [*]
nt	Correlation		
	Sig. (2-tailed)		.027
	N	45	45
Promotion	Pearson	.329*	1
is purely	Correlation		
based on	Sig. (2-tailed)	.027	
PA	N	45	45
*. Correlation is significant at the 0.05 level (2-tailed).			

Table 9: Correlation between department and promotion on performance appraisal

The table above shows a connection coefficient of 0.329, which suggests a reasonably certain connection between the representatives' area of expertise and the view on whether advancement depends absolutely on execution evaluation results. For these situation representatives from the outreach group basically have positive perspectives.

The absence of unanimity on whether PA at Tanishq Jewellery is utilized as the sole reason for advancement propose the chance of future issues in accomplishing high inspiration. The writing in the subsequent part for example propose that utilization of advancements sends pivotal messages to representatives that difficult work will to be sure result [15].

FINDINGS AND CONCLUSIONS

As far as adequacy, the investigation discovers that the 360 degree execution evaluation

framework is very powerful in offering a far reaching examination of the representatives' presentation at Tanishq Jewelerys. This is reliable with the surveyed writing, which highlights that 360-degree evaluation evaluates a representative's presentation from various points and is thusly intelligent of the worker's genuine exhibition [19].On account of graphical rating scale, the writing investigated proposes that this conventional examination framework will in general neglect various worker qualities because of its normalized nature [2]. The review discoveries anyway show that, for example, a scale actually plays out a valuable job particularly in work undertakings that depend on express objectives and quantifiable in nature.

Concerning kinds of inspiration, it is clear that the Tanishq Jewelry utilizes both outward and natural inspiration. The resultant high fulfillment with these sorts of inspiration as obvious from the

Volume 3, Issue 11 Nov 2021, pp: 218-231 www.ijaem.net ISSN: 2395-5252

overview approves the insight of the Herbzerg's cleanliness hypothesis of inspiration, which recommends that consolidating inborn and extraneous inspiration variables can emphatically affect representative execution [11]. As far as the variables influencing the degree of inspiration, the discoveries show that the review respondents had blended perspectives on the impact of remunerations and acknowledgment. The blended reactions for this situation would it be able to part be clarified through the assistance of Maslow's chain of importance hypothesis, which proposes that representatives experience various classes of necessities with differing levels of solidarity at some random time [18]. Overall, the discoveries concerning the primary examination question show that a combined absolute of 78% of the workers were happy with the current PAS at the association. It can thusly be presumed that the utilization of an assortment of execution examination methods and inspiration yields more noteworthy fulfillment contrasted with a solitary procedures or sort of inspiration. This further affirms that various sorts of evaluations and inspiration have various results on worker inspiration. The review discoveries additionally bring up to prizes as the most measurably huge factor impacting fulfillment with existing PAS.

In the review's examination concerning the manners by which execution evaluation impacts worker inspiration. Five fundamental ways were in this setting distinguished. They incorporate the connecting of PA to prizes and impetuses; utilization of PA to evaluate representatives' capacity to meet set targets; utilization of set of working responsibilities as execution benchmarks; utilization of PA to assist with distinguishing representatives' solidarity and shortcomings; and utilization of PA as a limited time apparatus. In view of information investigation, every one of these employments of execution examination contributes emphatically to worker inspiration.

The above discoveries are generally reliable with the writing looked into in the review. [13] For example think about advancements and pay for execution as one of the best methods of fulfilling and propelling workers. [14] Additionally consider prizes and acknowledgment dependent on accomplished set of working responsibilities objectives as one of the manners in which that assist with setting off imaginative conduct as a result of inspiration. Moreover, the utilization of execution evaluations to recognize representative reinforces and shortcomings is considered as a

successful method of persuading workers through administrative help [12].

Remarkably, the measurable investigation shows that utilization of execution evaluation for distinguishing representative qualities and shortcomings just as a reason for worker advancement are the most genuinely huge components that impact worker inspiration. It can hence be inferred that the association should zero in on the two viewpoints to assist with further developing inspiration. In general, the positive effect of the five distinguished jobs in further developing worker inspiration affirms that a positive relationship exists between execution evaluation and representative inspiration.

Execution evaluation frameworks ought to be planned so that they make impression of reasonable treatment comparative with different workers just as the representative's own assumptions. This can contribute altogether towards uplifting outlooks, which have been demonstrated in this review to be a huge determinant of worker's degree of inspiration and thusly work execution.

The concentrate likewise shows that representatives vary in their inclination for remunerations following a presentation examination. Associations ought to in this way adjust a more close to home methodology in connecting execution evaluation results to prizes and impetuses. This could contribute altogether towards boosting of worker inspiration because of further developed degrees of fulfillment.

REFERENCE

- [1]. Al-Aufi, A., Al-Kalbani, K. (2014) 'Assessing work motivation for academic librarians inOman', Library Management, 35(3). pp.199-212.
- [2]. Armstrong, M. (2009) Armstrong's Handbook of Performance Management: An Evidence-Based Guide to Delivering High Performance. London: Kogan Page Publishers.
- [3]. Azoulay, Graff-Zivin, Manso 2010 "Incentives and Creativity: Evidence from the Academic Life Science"- DICE Discussion Paper No. 129
- [4]. Bedeian 1976 "Rater Characteristics Affecting the Validity of Performance Appraisals"- Research Article.page(s): 37-45 Issue published: April 1, 1976
- [5]. Bipp. T. and Dam,K. (2014) "Extending hierarchical achievement motivation models: Therole of motivational needs for achievement goals and academic



Volume 3, Issue 11 Nov 2021, pp: 218-231 www.ijaem.net ISSN: 2395-5252

- performance', Personalityand Individual Differences, 64(7), pp.157-162.
- [6]. Cleveland, Murphy, and Williams (1989) Cleveland, J. N., Murphy, K. R., & Williams, R. E. (1989). Multiple uses of performance appraisal: Prevalence and correlates. Journal of Applied Psychology, 74(1),130135. https://doi.org/10.1037/0021-9010.74.1.130
- [7]. Decotiis and Petit 1978 "The Performance Appraisal Process: A Model and Some Testable Propositions"- Academy of Management, 01 Jul 1978, 3(3):635-646
- [8]. Erderer and Manso's 2011 "Is pay for performance Detrimental to innovation?"-Management Science Vol. 59, No. 7 (July 2013), pp. 1496-1513 (18 pages) Published by: INFORMS
- [9]. Espinilla, M., Andres, R., Martinez, J. and Martinez, L. (2013) _A 360-degree performance appraisal model dealing with heterogeneous information and dependent criteria^c, Information Sciences, 222(4), pp.459-471.
- [10]. Hsu, M., Bahtt, M., Adolfs, R., Tranel, D. and Camarer, F. (2005) _Neural systems responding to degrees of uncertainty in human decision-making', Science 310 (4), pp.1680–1683.
- [11]. Huang, S., Durcikova, A., Lai, H. and Lin, W. (2011) _The influence of intrinsic and extrinsic motivation on individuals' knowledge sharing behavior', International Journal of Human-Computer Studies, 69(6), pp.415-427.
- [12]. Jong, P., Deanne, N. and Hartog, D. (2009), How leaders influence employees' innovative behaviour', European Journal of Innovation Management, 10(1), pp.41 – 64.
- [13]. Kominis, G. and Emmanuel, C.R. (2007)

 _The expectancy-valence theory revisited:
 developing an extended model of managerial
 motivation', Management Accounting
 Research, 18(1), pp. 49-75.
- [14]. Long, R.J. and Shields, J.L. (2010) _From pay to praise? Non-cash employee recognition in Canadian and Australian firms', The International Journal of Human Resource Management, 21(8), pp. 1145-1172
- [15]. Maana, R. (2008) _Strategic Aspects of the Importance of Employee Management', Journal of Diversity Management, 3(1), pp.1-6.
- [16]. Miao, C., Evans, R. and Shaoming Z. (2007)

 _The role of salesperson motivation in sales

- control systems Intrinsic and extrinsic motivation revisited', Journal of Business Research, 60(5), pp.417-425.
- [17]. Patton 1973, Business "Does performance appraisal work?"- Horizons, **1973**, vol. 16, issue 1, 83-91. Date: **1973**.
- [18]. Saeednia, Y. (2011) Generating a scale measuring hierarchy of basic needs', Procedia Social and Behavioral Sciences, 15(1), pp.3084-3094
- [19]. Sahoo, C. and Mishra, S. (2012)

 Performance management benefits organizations and their employees', Human Resource Management International Digest, 20(6), pp.3 5.
- [20]. Stonich (1984) Organizational Dynamics Volume 12, Issue 3, Winter 1984, Pages 45-57
- [21]. Sutton, A. and Watson, S. (2013) _Can competencies at selection predict performance and development needs?', Journal of Management Development, 32(9), pp.1023 1035.
- [22]. Wilsted and Taylor 1978 "Identifying Criteria for Performance Appraisal Decisions"- journal of management studies Volume15, Issue3October 1978 Pages 255-264